# **Boyd Group Services Inc.**

Q1 2024 Fact Sheet

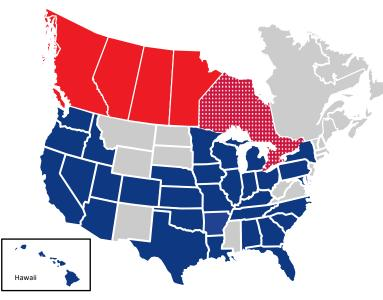


#### **PROFILE**

Boyd Group Services Inc. ("BGSI"), through its operating company, The Boyd Group Inc. and its subsidiaries ("Boyd" or the "Company"), is one of the largest operators of non-franchised collision repair centers in North America in terms of number of locations and sales. The Company currently operates locations in Canada under the trade names Boyd Autobody & Glass and Assured Automotive, as well as in the U.S. under the trade name Gerber Collision & Glass. The Company is also a major retail auto glass operator in the U.S. under the trade names Gerber Collision & Glass, Glass America, Auto Glass Service, Auto Glass Authority and Autoglassonly.com. In addition, the Company operates a third-party administrator, Gerber National Claims Services ("GNCS"), that offers glass, emergency roadside and first notice of loss services. The Company also operates a Mobile Auto Solutions ("MAS") service that offers scanning and calibration services. The following is a geographic breakdown of the collision repair locations, including intake centers, and trade names.

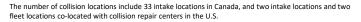
#### **COLLISION LOCATIONS**

## 952 Locations Across North America









#### BOYD AUTOBODY & GLASS (CANADA) British Columbia 14 13 Manitoba Saskatchewan 4 **Total Locations** 47 ASSURED AUTOMOTIVE (CANADA) **Total Locations** GERBER COLLISION & GLASS (U.S.) Florida $\Rightarrow$ Michigan 76 ⇨ Illinois 66 California 52 New York 42 Washington 39 ⇨ Georgia 38 Texas 37 $\Rightarrow$ Wisconsin 37 North Carolina 36 34 Indiana 34 Ohio Oklahoma 28 25 Arizona Louisiana 23 $\Rightarrow$ Colorado 22 South Carolina 19 Maryland 14 Missouri 14 Pennsylvania 13 Tennessee 12 Kansas 11 ⇨ Oregon 11 Alabama 10 Nevada 8 ⇨ Hawaii ⇒ Utah Iowa 5 ⇨ Arkansas 3

3

823

#### **MARKET FACTS**

TSX Symbol: BYD.TO

Close Price (May 10, 2024): C\$256.68

**52-week Range:** C\$228.74-324.75

Shares Outstanding: 21.5M

Market Capitalization: C\$5,511.5M

Annualized Dividend (per share): C\$0.600

Current Yield: 0.23%

#### **MANAGEMENT**

**Timothy O'Day** President & CEO

Jeff Murray

**Executive Vice President & CFO** 

Brian Kaner

Executive Vice President & COO Collision

#### **DIRECTORS**

David Brown (Independent Chair)
Brock Bulbuck
Robert Espey
Christine Feuell
Robert Gross
John Hartmann
Violet Konkle
Timothy O'Day
William Onuwa
Sally Savoia

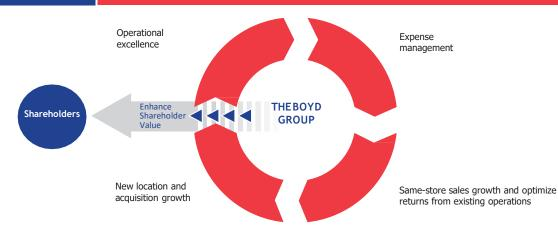
#### CONTACT INFORMATION

Corporate Headquarters The Boyd Group Inc. 1745 Ellice Avenue, Unit C1 Winnipeg, Manitoba R3H 1A6

Tel: 204·895·1244 Fax: 204·895·1283

info@boydgroup.com www.boydgroup.com

#### **BUSINESS STRATEGY**



Nebraska

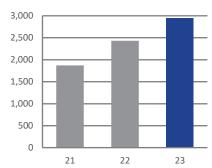
Idaho

**Total Locations** 

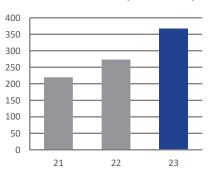


#### **FINANCIAL SUMMARY**

#### SALES (US\$ millions)



#### ADJUSTED EBITDA\* (US\$ millions)



#### Three months ended

(in US\$ millions, except per share and % amounts)	March 31, 2024	March 31, 2023
Sales	\$786.5	\$714.9
Gross Profit	\$352.6	\$327.0
Adjusted EBITDA*	\$81.7	\$84.7
Adjusted EBITDA Margin*	10.4%	11.8%
Adjusted Net Earnings*	\$9.4	\$21.2
Adjusted Net Earnings* per share	\$0.44	\$0.99

<sup>\*</sup>Adjusted EBITDA, Adjusted EBITDA Margin, Adjusted Net Earnings and Adjusted Net Earnings per share are non-GAAP financial measures and ratios and are not standardized financial measures under International Financial Reporting Standards and might not be comparable to similar financial measures disclosed by other issuers. For additional details, including a reconciliation of each non-GAAP financial measure to its nearest GAAP equivalent, please see "Non-GAAP Financial Measures and Ratios" in Boyd's MD&A filing (dated May 15, 2024) for the period ended March 31, 2024, A copy of Boyd's MD&A filing (dated May 15, 2024) for the period ended March 31, 2024, can be accessed via the SEDAR+ website (www.sedarplus.ca)

#### **INVESTOR RELATIONS**

Timothy O'Day President & CEO Boyd Group Services Inc. 847-410-6002 tim.oday@boydgroup.com

Jeff Murray
Executive Vice President & CFO
Boyd Group Services Inc.
204-594-1773
jeff.murray@boydgroup.com

Craig MacPhail Investor Relations 416·586·1938 cmacphail@national.ca

#### **ANALYST COVERAGE**

Chris Murray ATB Capital Markets

**Tamy Chen** BMO Capital Markets

Krista Friesen CIBC World Markets

Jeff Fenwick Cormark Securities

Gary Ho Desjardins

Kate McShane Goldman Sachs & Co.

Bret Jordan Jefferies

Zachary Evershed National Bank Financial

Steve Hansen Raymond James

Sabahat Khan RBC Capital Markets

Michael Doumet Scotia Capital

Daryl Young Stifel

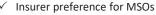
Derek J. Lessard
TD Securities

#### SUMMARY

### **STABILITY**







✓ Recession resilient



GROWTH



- ✓ US\$47.6 billion fragmented industry
- ✓ High ROIC growth strategy
- ✓ Market leader/consolidator in North America

Focus on enhancing shareholders' value





5-year total shareholder return of 145.93%

